

Turn North

The Monthly Newsletter of the Northland Woodturners

2013 Officers

Dave Halter, President (816) 233-9606 <u>Herknav@ponyexpress.net</u>

David Bartlett, Vice President (816) 331-5664 <u>dabartle23@yahoo.com</u>

Harlan H. Henke, Secretary & Newsletter Editor (816) 279-3610 <u>lhjhah@stjoelive.com</u>

Chip Siskey, Treasurer (816) 858-3080 woodchipsbychip@yahoo.com

Chapter meetings:

First Thursday of each month, 7-9 pm at the old Stephenson's Apple Orchard restaurant near 56th Street and I-29. The address is: **5755 NW Northwood KC Mo. 64151**

Coming Attractions

August 1	bowl with dimpling
September 5	tba

Newsletters on the chapter website: http://northlandwoodturners-kc.com




August 2013

July Program

Our July meeting was postponed one week, to the 11th, because of Independence Day. Ladles were the topic of the meeting. Harlan Henke demonstrated the techniques he uses; multi-axis turning for the handles and using a jam chuck for hollowing out the bowl. The bowl starts out as a sphere and Harlan showed a method that uses a little math to get a good start. A sketch explaining this process is included with this newsletter. He also successfully demonstrated why you should always turn the lathe off before moving your lamp.




Four finished ladles. The walnut piece is ready to mount in a jam chuck to hollow out the bowl.



Step 1: Turn a sphere on one end of the blank.

- Step 2: Turn the handle, leaving it a little thick.
- Step 3: Reposition the drive center on the handle end about 3/8" and offset turn the handle.



Step 4: Mount the sphere into a jam chuck and hollow out the bowl.

VP David Bartlett opened the meeting.

We welcomed visitor Brian Irvan.

- Librarian Larry Settle announced there have been some new donations to the library. He also pointed out that there was a separate sign out sheet for each video.
- Chip reported that he delivered the last plug order. David reminded everyone that they earn Plug Bucks when they help with the plugs. He discussed a Saturday plug turning workshop. Chip volunteered to put on a sharpening session on the same day.
- David presented a couple of pens that the young lady who competed in the Skills USA national contest gave us in appreciation for our loaning her our Jet mini-lathe. We thanked Kent again for handling the logistics.
- A demo weekend with a professional turner was discussed again. Dennis Liggett and Robin Costello are the potential candidates.

Bruce Stevenson brought a picture of a huge burl for sale. Contact Bruce if you're interested.

We had our Show & Tell followed by a short break and our raffle.

August Meeting

Jerry Darter will be our guest presenter. Jerry will demonstrate a texturing technique where he dimples a bowl then relieves the dimples after further turning and sanding. Jerry always puts on excellent demonstrations so you don't want to miss this one.

Show & Tell

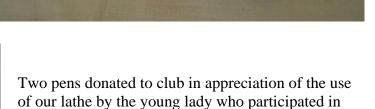
August 2013



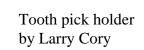


James Tate brought this long stem goblet with a mesquite burl bowl.

Jacob Metzinger brought these two Wall Street acrylic pens.



Skills USA national contest.







Turn North

Sm Dia

5/8

11/4

2 1/8

2 3/4

43/4

Length

7

4

3 1/2

5 3/4

6

Plug

#1

#2

#3

#4

#5

Lg Dia

11/2

2 1/4

3 1/4

4 1/4


6 1/2

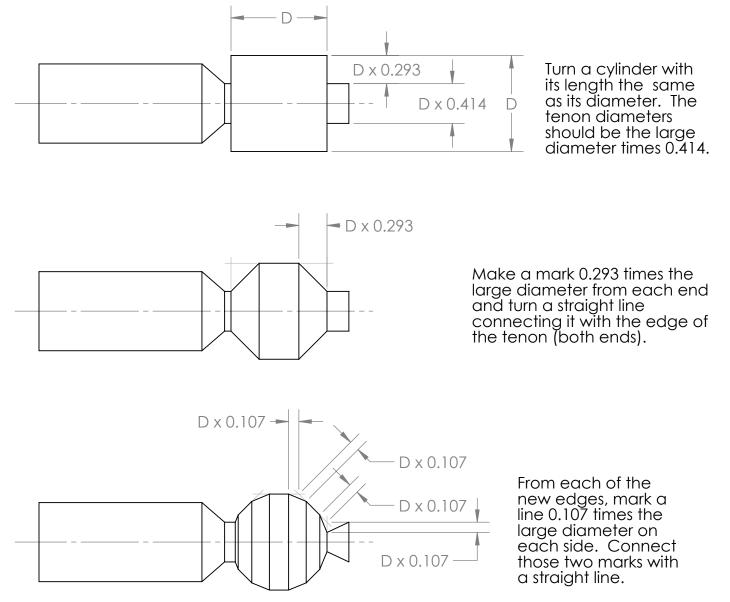
Damage Control Plugs

Thanks to everyone who's helped with our plug orders. Our inventory is getting low so we will be asking for help getting restocked. There will be boxes of blanks at the next meeting. Please consider taking a box home and turning them by the following meeting.

Here's a table with the plug dimensions for reference. It's also on the <u>Club News</u> tab of the club website at <u>http://www.northlandwoodturners-kc.com/Plus%20Size%20and%20Cut%20List.mht</u>

Basically, the plugs are all truncated cones with the large diameter on one end connected to the small diameter on the other end with a straight taper.





Now round over the new edges.